





Overview |

The **BAPI-Guard** prevents tampering, physical damage and unauthorized adjustment of thermostats. The attractive, low profile design is available in two sizes to fit most thermostats. It is made of thick, durable polycarbonate and features exceptional airflow, key lock protection, horizontal or vertical mounting and easy installation with hardware included.

Identification

NOTE 1: The BAPI-Guard (above) and BAPI-Guard 2 (below) are shown in a size relative to each other.

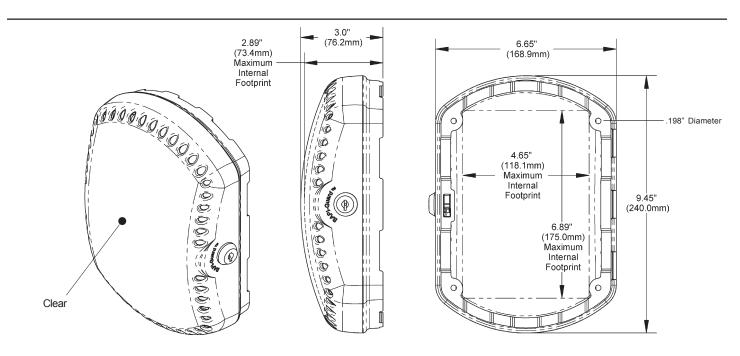


Fig 1: BAPI-Guard Dimensions (BA/BG)

Mounting Hole Spacing:5.32" x 6.13"

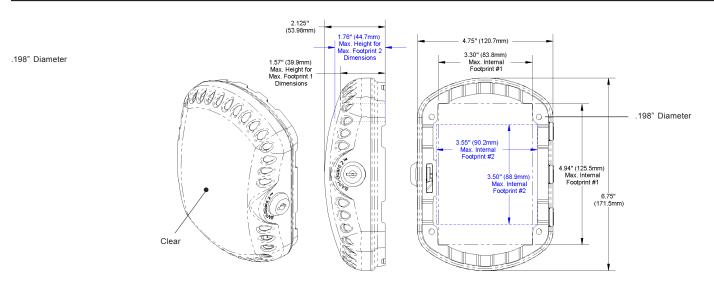
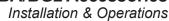


Fig 2: BAPI-Guard 2 Dimensions (BA/BG2)

Mounting Hole Spacing: 3.76" x 4.02"

Specifications subject to change without notice.





rev. 1/14/10

Mounting

The BAPI-Guard's cover comes off the mounting base; it does not rotate on a hinge. To remove the cover open the lock by rotating the key 1/4 turn clockwise, open the cover about 15 degrees to the base and

push off to the "hinge" side.

Place the base over the device to be protected and mark for the mounting holes. Cover device to be protected with a damp towel to prevent dust from getting into protected device.

For drywall, drill four 9/32-inch (7.1mm) holes. Insert the anchors until they are flush with the wall surface. Attach the base to the wall with the drywall screws. (See figure 3 below)

For concrete or cinder block, drill four 5/32-inch (4mm) holes, 1-3/4 inch (45mm) deep. Attach the base to the wall with the concrete screws. (See figure 3 below)

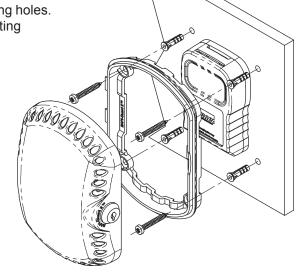


Fig 3: BAPI-Guard Mounting

Note 2: One key fits all BAPI-Guard locks. Order BAPI part number BA/KEY16187 for replacement keys.

Note 3: You can only remove the key from the BAPI-Guard lock in the locked position.

Specifications

Material	Impact resistant Polycarbonate	Typical Thermostats Accommodated	
Construction	Two piece	BAPI-Guard	BA/BS, BA/AQS-R,
	(Base & removable Cover)		BA/420COBAPI-Stat,
Venting	360° using base channels and	Honeywell	T7300, T7350, T7560, TH8000,
	multiple		THx200, C7232A
	1/4" Ovals	Viconics - PECO	VT7600, VT7300, VT7200 - T170
Lock	Key operated cylinder w/hook latch	JCI	T600, A350, W351, P352, A319,
Key	Two keys included		A19ABC, A28AA
Replacement Key	BA/KEY16187	Telaire-Kele	8000, 9200 - RTC2P, CDAWLCD
Mounting	Four tabs in the base ring	Vaisala - GE	HMW – GEHxS, EHRH
Hardware Included	2-keys,	BAPI-Guard 2	Delta, BAPI-Stat 2, Decora,
	Four #10-1.5" drywall screws		PreCon, Siemens/Powers
	Four #10-1.5" concrete screws	Honeywell	TB6980, TB7980, T6575, T8575,
Cleaning	Water dampened cotton cloth		TH5100, T87, TH3100, TH4100
	as needed	JCI	T4000, T22, T25, T26
	(Other chemicals could affect the	Columbus Elec	ET5, ETD5, UT8001
	sensor inside)	PECO	T155, T158, T167, T168
Maintenance	None required.	Kele	CDKW, TP1M, KTR, EXECUTIVE
	(It may be worth checking the mount	TAC/BC	TK1000, TK5000, TK2200, 2212
	ing screws once a year for	Vaisala - GE	GMW – 5001
	tampering.)		
Color	Clear center w/ etched side wall		

Mounting Hole Spacing

Agency

BA/BG 5.32" X 6.13" (135 X 155.8 MM) BA/BG2 3.76" x 4.02" (95.6 x 102 mm)

UL 94, V-0, RoHS

Specifications subject to change without notice.